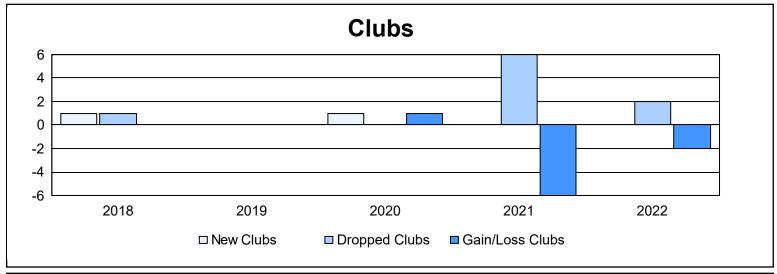
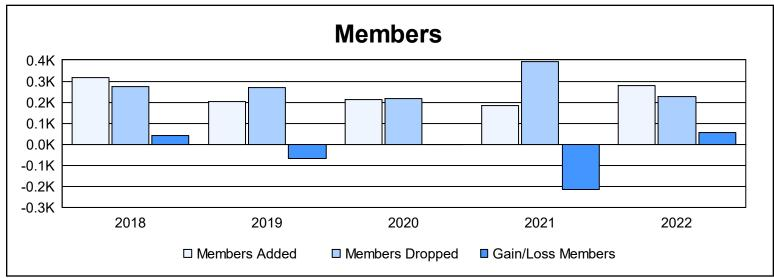
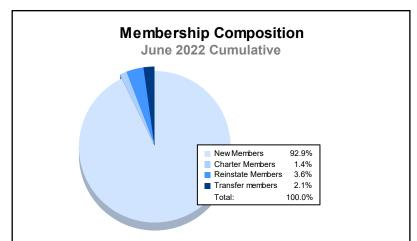
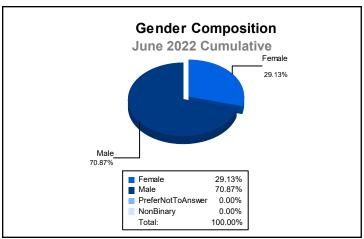
District 5M 8 As of June 2022 Cumulative

| Year | New Clubs | Dropped Clubs | Gain/ Loss Clubs | New Members | Charter Members | Reinstate Members | Transfer Members | Total Member Added | Total Members Dropped | Gain/ Loss Members |
|-----------|--------------|------------------|------------------------|----------------|--------------------|----------------------|---------------------|--------------------------|-----------------------------|--------------------------|
| 2017-2018 | 1 | 1 | 0 | 265 | 25 | 10 | 17 | 317 | 276 | 41 |
| 2018-2019 | 0 | 0 | 0 | 185 | 0 | 6 | 10 | 201 | 267 | -66 |
| 2019-2020 | 1 | 0 | 1 | 184 | 21 | 3 | 6 | 214 | 217 | -3 |
| 2020-2021 | 0 | 6 | -6 | 164 | 3 | 8 | 7 | 182 | 395 | -213 |
| 2021-2022 | 0 | 2 | -2 | 260 | 4 | 10 | 6 | 280 | 226 | 54 |
| Average | 0 | 2 | -1 | 212 | 11 | 7 | 9 | 239 | 276 | -37 |









MBR0065 Page 2 of 2 2/9/2023 3:02:08PM